### Jingili Primary School 2021 NT School Survey - Parent National and Jurisdictional Questions Overview

The annual Parent/Carers Survey captures insights into student wellbeing, engagement, and learning from the perspective of parents and families with children enrolled at the school. The mandated survey contains National and Jurisdictional questions that assess eight key themes: Wellbeing, Quality teaching & learning, Teacher-student relationships, Positive learning environment, Transitions & pathways, Shared vision & voice, School community engagement, and School satisfaction.

This report provides the parents/carers' perception of these key areas for Northern Territory Government schools. Parents/carers are asked to rate the items on a five-point agreement scale, from strongly disagree to strongly agree. The report presents agreement percentages (%) to show the proportion of parents/carers who responded agree/strongly Respondents

No. of responses:		Aboriginal	Non- Aboriginal	Early Years	Primary	Middle	Senior			
20211202020114201979		17	103	68	52	0	0			
Highest scoring responses for 2021 Lowest scoring responses for 2021										
This school is well maintained.	96%		My school share about my child's can understand.	learning in a w		67%				
I can talk to my child's teachers about my concerns.	92%		My child knows emotions.	63%						
My child feels safe at this school.	92%		My child knows safely and respe	59%						
C	hange fro	m previou	is year (2021 vs	2020)						
Highest ranking items	% point change	<b>2021</b> vs 2020	Lowes	t ranking iten	าร	% point change	<b>2021</b> vs 2020			
My child was well supported to start school this year.	+9%	<b>89%</b> 80%	My child knows safely and respe		unicate	-7%	<b>59%</b> 66%			
I have opportunities to have a say in the direction of the school and its education programs.	+8%	<b>73%</b> 64%	My child knows emotions.	how to manag	e their	-9%	<b>63%</b> 72%			
My child was well supported to transition	+6%	86%	My child knows	-	elp at	-9%	86%			

This table presents the first three and last three items when ranked in order of percentage point change.

80%

school if they need it.

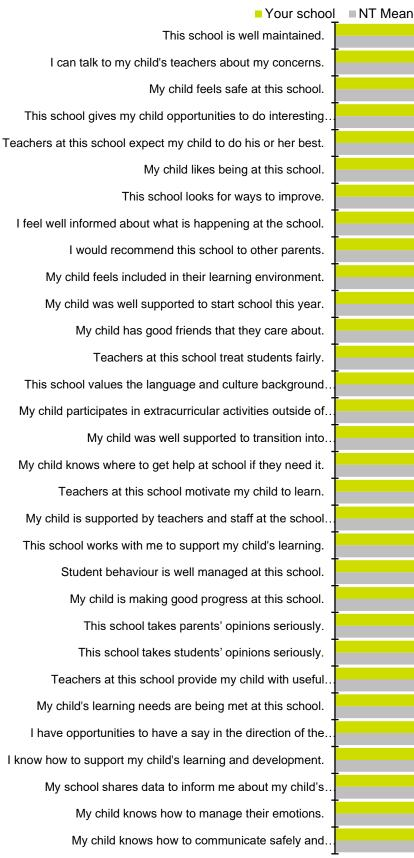
To protect confidentiality, surveys with three or fewer responses are suppressed. All raw results (including any schoolspecific additional questions) can be accessed by school principals via the School Survey online tool.

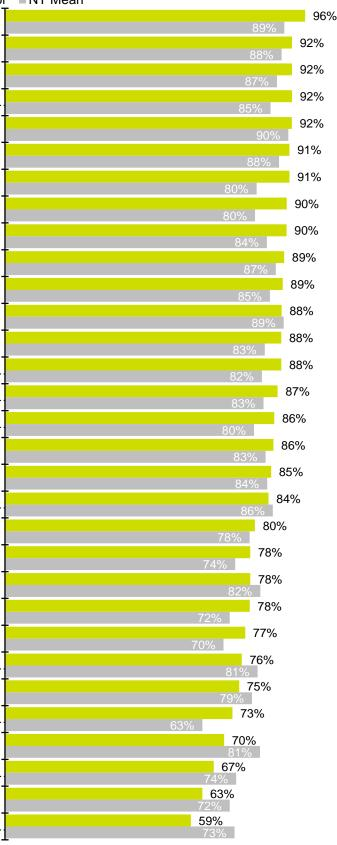
into Primary/Middle/Senior school.



95%

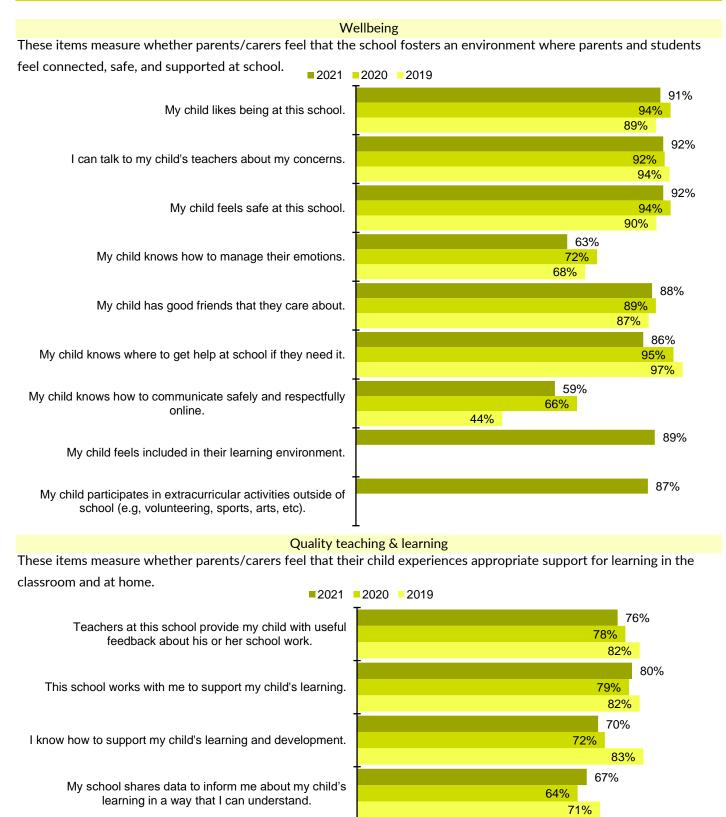
All questions (ranked high-low)





Note: N/A indicates less than 4 responses or question missing from survey. Refer to next section for full question text.





My child's learning needs are being met at this school.

Note: Empty bars (#N/A) indicate that there are no data available to include in the section.

EDUCATION N ENGAGE GROW ACHIEVE

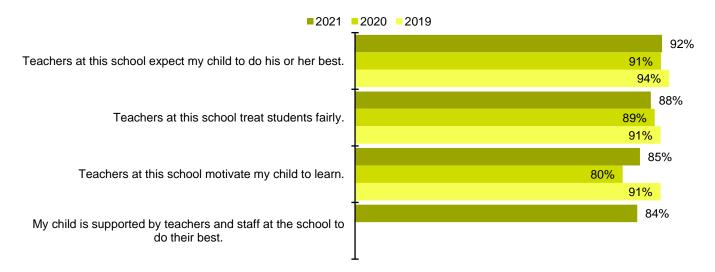


75%

79% 85%

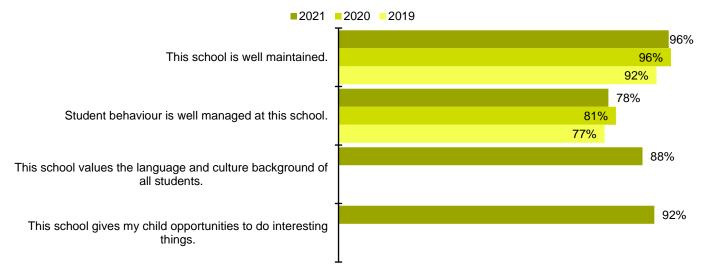
#### **Teacher-student relationships**

These items measure whether parents/carers think that their child experiences both fair and supportive interactions with their teachers.



#### Positive learning environment


These items measure whether parents/carers think that the school's learning environment is safe, respectful, and inclusive



#### Transition & pathways

These items measure whether parents/carers think that the school successfully prepared their child for different stages of school and beyond.

2021 2020 2019



86% 80% 83% 80% 90%

My child was well supported to start school this year.

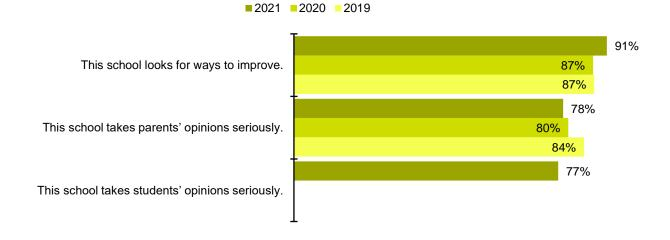
Note: Empty bars (#N/A) indicate that there are no data available to include in the section.



89%

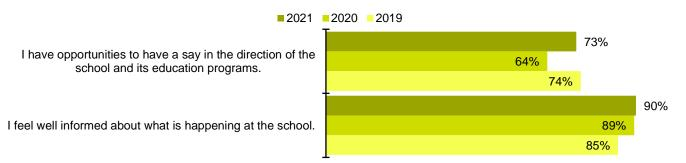
#### Shared vision & voice

These items measure whether parents/carers think their voices are heard and valued at the school.



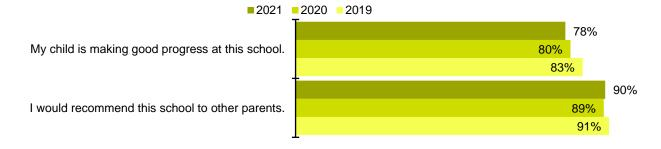
### School community engagement

These items measure whether parents/carers think that the school fosters stakeholder engagement.



#### School satisfaction

These items measure whether parents/carers are satisfied with their school's performance, culture, and services.



Note: Empty bars (#N/A) indicate that there are no data available to include in the section.



# Jingili Primary School 2021 NT School Survey - Parent National and Jurisdictional Questions Overview

To protect anonymity, items with three or fewer responses are suppressed ("Supp"). Empty cells ( - ) indicate that there are no data available.

The School Survey also provides an open text box for respondents to provide **qualitative feedback** to accompany their item responses. Principals are encouraged to access the detailed reports containing the raw survey data and text responses through the School Survey online tool

	Aboriginal	Non- Aboriginal	Early Years	Primary Years	Middle Years	Senior Years
No. of respondents:	17	103	68	52	0	0
	Well	being				
	Aboriginal	Non- Aboriginal	Early Years	Primary Years	Middle Years	Senior Years
My child likes being at this school.	88%	91%	94%	87%	-	-
I can talk to my child's teachers about my concerns.	88%	92%	93%	90%	-	-
My child feels safe at this school.	82%	93%	93%	90%	-	-
My child knows how to manage their emotions.	41%	67%	54%	75%	-	-
My child has good friends that they care about.	94%	87%	84%	94%	-	-
My child knows where to get help at school if they need it.	82%	86%	85%	87%	-	-
My child knows how to communicate safely and respectfully online.	54%	60%	38%	78%	-	-
My child feels included in their learning environment.	88%	89%	90%	88%	-	-
My child participates in extracurricular activities outside of school (e.g, volunteering, sports, arts, etc).	81%	88%	82%	94%	-	-

Teacher-student relationships								
	Aboriginal	Non-	Early	Primary	Middle	Senior		
	ADUIIgiliai	Aboriginal	Years	Years	Years	Years		
Teachers at this school expect my child to do his or her best.	94%	91%	94%	88%	-	-		
Teachers at this school treat students fairly.	81%	89%	88%	88%	-	-		
Teachers at this school motivate my child to learn.	76%	86%	90%	79%	-	-		
My child is supported by teachers and staff at the school to do their best.	82%	84%	87%	81%	-	-		



Quality teaching & learning								
	Aboriginal	Non-	Early	Primary	Middle	Senior		
	Aboriginal	Aboriginal	Years	Years	Years	Years		
Teachers at this school provide my child with useful	71%	76%	76%	75%	_	_		
feedback about his or her school work.	7170	, 0,0	,0,0	, 570				
This school works with me to support my child's	82%	79%	82%	77%	_	_		
learning.	02/0	,,,,,	02/0	,,,,				
I know how to support my child's learning and	82%	68%	65%	77%	_	_		
development.	0270	0070	0370	///0				
My school shares data to inform me about my child's	65%	67%	63%	71%	_	_		
learning in a way that I can understand.	0370	0,70	0070	/ 1/0				
My child's learning needs are being met at this school.	59%	77%	76%	73%	_	-		
	2770	,,,,	, 0,0	, 370				

Positive learning environment							
	Aboriginal	Non- Aboriginal	Early Years	Primary	Middle	Senior	
This school is well maintained.	88%	97%	96%	96%	-	-	
Student behaviour is well managed at this school.	65%	81%	79%	77%	-	-	
This school values the language and culture background of all students.	88%	88%	84%	94%	-	-	
This school gives my child opportunities to do interesting things.	82%	93%	93%	90%	-	-	

	Transition &	& pathways				
	Aboriginal	Non-	Early	Primary	Middle	Senior
	5	Aboriginal	Years	Years	Years	Years
My child was well supported to transition into	92%	85%	83%	89%	_	-
Primary/Middle/Senior school.						
My child was well supported to start school this year.	82%	90%	89%	88%	-	-

Shared vision & voice									
	Aboriginal	Non- Aboriginal	Early Years	Primary Years	Middle Years	Senior Years			
This school looks for ways to improve.	88%	91%	90%	92%	-	-			
This school takes parents' opinions seriously.	75%	79%	75%	83%	-	-			
This school takes students' opinions seriously.	75%	77%	72%	83%	-	-			



School community engagement								
	Aborisinal	Non-	Early	Primary	Middle	Senior		
	Aboriginal	Aboriginal	Years	Years	Years	Years		
I have opportunities to have a say in the direction of	75%	72%	70%	76%	_	_		
the school and its education programs.	1 370	/ 2/0	/0/0	/0/0				
I feel well informed about what is happening at the	76%	92%	90%	90%	_	_		
school.	7070	72/0	7070	7076	-	-		

	School sa	tisfaction				
	Aboriginal	Non- Aboriginal	Ea Ye	,	,	Senior Years
My child is making good progress at this school.	59%	82%	78	% 79	% -	-
I would recommend this school to other parents.	88%	90%	91	% 88	% -	-

For information on the Northern Territory Government School Survey please contact NT Department of Education School Survey team (08) 8999 5790 schoolsurvey.doe@education.nt.gov.au

